DISTRICT EDUCATIONAL FACILITIES PLAN

This District Educational Facilities Plan (DEFP-FY20) covers the five-year period beginning July 1, 2019 and ending June 30, 2024. This plan sustains funding for the SMART Program and other projects that were approved in the DEFP for the previous year .

School Safety Capital Outlay Funding

Senate Bill 7026 provided funding for Marjory Stoneman Douglas to meet the facility needs necessary to recover from this tragedy. In total, the 2018 Florida Legislature approved \$26.3 million for the District to:

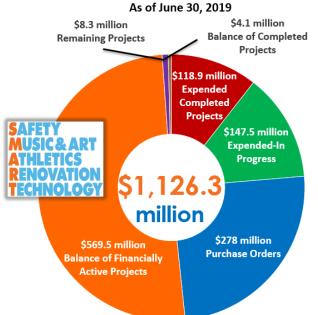
- Provide portables (opened at the start of 2018-19 school year)
- Build a new permanent building (construction contract approved June 11, 2019)
- Demolish Building 12 and construct a memorial

In the 2018-19 State Budget, the District received funding from a state security grant that the District used to fund \$6.2 million for security cameras and \$1.8 million on public address (PA) systems in schools. The District also entered into a \$19.8 million capital lease to implement additional PA systems and upgrade the District's radio communication system. In the 2019-20 State Budget, there is an additional \$4 million in state security grant funding that is included in this DEFP-FY20 update that will be used to implement additional security upgrades.

Revenues							
(in thousands)	Carryover	FY 2020	FY 2021	FY 2022	FY 2023	FY 2024	Total
Revenue & Financing Sources							
Millage	\$ -	\$ 312,675	\$ 330,654	\$ 347,980	\$ 366,736	\$ 385,770	\$ 1,743,815
Local		35,855	24,655	11,155	10,155	10,155	91,975
Technology, Bus & Vehicle Leases		30,770	30,984	31,199	31,419	31,642	156,014
General Obligation Bond		315,800	-	14,312	-	-	330,112
State		38,090	25,394	24,840	24,808	24,834	137,966
Federal		2,711	2,711	2,711	2,711	2,711	13,555
Carryover Allocated to Capital Projects & Programs	544,940						544,940
Unallocated Carryover	33,584						33,584
Total	\$ 578,524	\$ 735,901	\$ 414,398	\$ 432,197	\$ 435,829	\$ 455,112	\$ 3,051,961

Appropriations								
(in thousands)	Carryover	FY 2020	FY 2021	FY 2022	FY 2023	FY 2024		Total
Appropriations								
COPs Debt Service	\$ -	\$ 155,879	\$ 149,153	\$ 149,183	\$ 149,134	\$ 149,134	\$	752,483
Equipment & Building Lease Payments		20,239	26,726	29,786	34,988	36,326		148,065
Technology, Bus & Vehicle Purchases		30,770	30,984	31,199	31,419	31,642		156,014
Facilities / Capital Salaries		17,204	17,204	17,204	17,204	17,204		86,020
Quality Assurance		200	200	200	200	200		1,000
Maintenance		95,849	92,331	94,830	94,830	94,830		472,670
Facility Projects	35,123	-	-	-	-	-		35,123
SMART Program	480,017	322,399	53,185	14,312	-	-		869,913
SMART Program Reserve	4,573	54,825	16,615	-	-	-		76,013
Charter Schools - State PECO	-	25,050	14,994	14,440	14,408	14,434		83,326
Charter Schools Local Milla	ge	-	12,353	16,667	20,383	24,099		73,502
Payroll Improvement / Hardware Upgrade	-	750	-	-	-	-		750
Magnet/Innovative Programs Equipment	-	653	653	653	653	653		3,265
Safety/Security								-
 Security Equipment Lease 	19,366	-	-	-	-	-		19,366
 State Grant District Schools 	5,682	4,010	-	-	-	-		9,692
 State Grant Charter Schools 	179	830	-	-	-	-		1,009
Unallocated	33,584	7,243		63,723	72,610	86,590		263,750
Sub-Total	\$ 578,524	\$ 735,901	\$ 414,398	\$ 432,197	\$ 435,829	\$ 455,112	\$ 3	,051,961
Sub-lotal	\$ 5/8,524	\$ /35,901	\$ 414,398	\$ 432,197	\$ 435,829	\$ 455,112	\$ 3	,051,961

SMART Program Progress Report



The School Board of Broward County, Florida

Heather P. Brinkworth, Chair Donna P. Korn, Vice Chair Lori Alhadeff Robin Bartleman Patricia Good Laurie Rich Levinson Ann Murray Dr. Rosalind Osgood Nora Rupert

Robert W. Runcie, Superintendent of Schools



The School Board of Broward County, Florida, prohibits any policy or procedure, which results in discrimination on the basis of age, color, disability, gender identity, gender expression, genetic information, marital status, national origin, race, religion, sex or sexual orientation. The School Board also provides equal access to the Boy Scouts and other designated youth groups. Individuals who wish to file a discrimination and/or harassment complaint may call the Director, Equal Educational Opportunities/ADA Compliance Department & District's Equity Coordinator/Title IX Coordinator at 754-321-2150 or Teletype Machine (TTY) 754-321-2158.

Individuals with disabilities requesting accommodations under the Americans with Disabilities Act Amendments Act of 2008, (ADAAA) may call Equal Educational Opportunities/ADA Compliance Department at 754-321-2150 or Teletype Machine (TTY) 754-321-2158.













2019-20 Citizens' Guide to the District Budget

600 Southeast Third Avenue Fort Lauderdale, FL 33301

browardschools.com

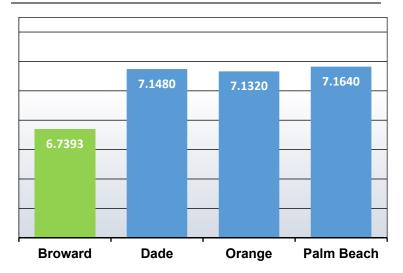
Prepared as of June 30, 2019

Educating Today's Students to Succeed in Tomorrow's World

2019-20 ADOPTED BUDGET

FY 2019-20 Budget				
General Fund	\$2,613,674,257			
Special Revenue	388,103,469			
Debt Service	430,511,354			
Capital Projects	1,314,424,336			
Internal Service	1,199,400			
Sub-Total	\$4,747,912,816			
Less: Internal Service	(1,199,400)			
Less: Transfers Out	(301,981,942)			
Grand Total	\$4,444,731,474			

2019-20 MILLAGE RATES



BROWARD SCHOOLS - MILLAGE TABLE

	2018-19	2019-20	Change
Non-Voted Millage:			
Operating Millage	4.7750	4.6350	(2.93%)
Capital Millage	1.5000	1.5000	0.00%
Total Non-Voted Millage	6.2750	6.1350	(2.23%)
Voted Millage:			
Referendum Millage	0.0000	0.5000	
GOB Debt Service	0.1279	0.1043	(18.45%)
Total Millage Levy	6.4029	6.7393	5.25%
	·		

2019-20 ENROLLMENT

	District	Charters	Total
Pre-Kindergarten	5,714		5,714
Grades K-5	92,473	25,406	117,879
Grades 6-8	48,781	13,145	61,926
Grades 9-12	69,841	8,153	77,994
Centers	4,457		4,457
Total Enrollment	221,266	46,704	267,970

BCPS QUICK FACTS



Personnel

Instructional Staff 14,313
Clerical, Support Staff 10,792
Administrators 1,502
Substitutes/Temporary 6,360

Ethnic Distribution

White 137,886 or 51.5% Black 107,683 or 40.2% Asian 10,326 or 3.9% Other 12,075 or 4.4%






Other Facts

of District Schools 232 # of Charter Schools 89 # of Languages Spoken 157 Free and Reduced Lunch 65.9%

Broward County Public Schools 600 SE 3rd Ave | Fort Lauderdale, FL 33301 754.321.0000 | www.browardschools.com

REFERENDUM FUNDS

The Secure the Next Generation initiative provides a ½ mill that will support the continued commitment to secure high-quality education and safe learning environment for our students, teachers, and staff. Referendum funds have secured 521 safety and security positions, improved compensation for teachers and school related staff, and expanded mental health support for our students.



A DECADE IN THE MAKING

	2009-10	2019-20
FEFP \$ per student	\$6,950	\$7,645
Total enrollment	256,513	267,970
Charter School enrollment	20,488	46,704
Total revenue (all funds)	\$3.4 billion	\$4.4 billion
Total millage	7.4310	6.7393
Graduation rate*	72.4%	84.3%

^{* 2019-20} represents the most recent data available

SEND YOUR SALES TAX TO SCHOOLS

Since the Florida Legislature approved the Send Your Sales Tax to Schools law in 2006, the District has collected \$1,077,440 from Broward County businesses' sales tax collections. These funds have been utilized to integrate technology into the learning environment in classrooms and media centers.

DEBATE PROGRAM

The Debate Initiative was implemented in the 2012-13 school year with 15 high schools. Debate programs are now active at every high school, every middle school, and are expanding to all elementary schools and centers. The funding for this initiative in 2019-20 is \$421,350.